FEATURES

- -55°C to +125° C operation
- 16 TO 40 VDC input
- · Four fully regulated outputs
- Internal EMI filter meets MIL-STD-461C CE03
- · Active transient suppressor
- · Built in hold-up function with flag
- · Fully isolated
- · Magnetic feedback
- · Fixed frequency, 550 kHz typical
- Topology Single Ended Forward
- · Inhibit function
- · Indefinite short circuit protection
- · Undervoltage lockout

DC/DC CONVERTERS 28 VOLT INPUT



MQO SERIES 16 WATT

MODELS VDC OUTPUT

QUAD ±5 and ±12 +5 and +15

Size (max.): 3.200 x 2.600 x 0.460 inches (81.28 x 66.04 x 11.68 mm)

See Section B8, case N, for dimensions.

Weight: 120 grams typical

Screening: Standard or ES. See Section C2 for screening options,

see Section A5 for ordering information.

DESCRIPTION

The MQO Series™ of DC/DC converters supply up to 16.5 watts in a four output configuration of ±5 and ±12 or ±5 and ±15 VDC. An integral EMI filter and transient suppressor allow the converters to meet MIL-STD-461C standards without external components. An output hold-up feature provides a low power flag and full output power hold-up through transient dropout conditions.

The MQO Series converters are packaged in hermetically sealed cases and are rated for full power operation from -55° to +125° C case temperature. This makes these units ideal for military, aerospace, and hi-rel industrial applications.

A high gain bandwidth magnetically isolated control loop is used to precisely regulate the +5 VDC output. Constant frequency pulse width with a single ended forward topology is used. The -5 VDC output and the auxiliary outputs are independently controlled with low headroom regulators, eliminating cross regulation errors. The use of feedforward, compensation, and a high gain bandwidth control loop provides excellent rejection to the conducted audio spectrum of MIL-STD-704A-D and MIL-STD-461C.

INTEGRAL EMI FILTER

The MQO Series includes a a built-in EMI filter and transient suppressor which allow the units to meet the most common military standards without any external components. The internal EMI filter provides both differential and common mode attenuation on the

input power lines to allow meeting the CE03 interference and CS02 susceptibility requirements. The active internal transient suppressor provides protection against MIL-STD-704A, 1275, and 461C line transients. Protection is provided for transients up to 400 V from a 0.5 ohm source and 600 V from a 50 ohm source.

BUILT-IN HOLD-UP FUNCTION WITH FLAG

An output hold-up feature provides a low power flag and full output power hold-up through transient drop out conditions. At full load for a Vin step from 28 to 0 volts, the minimum hold-up time will be 50 μs . The low power flag (TTL high) is asserted 10 μs before the end of the hold-up time. External capacitance can be added to extend hold-up time.

SHORT CIRCUIT PROTECTION

MQO Series converters provide predictable current limiters which directly sense output load current in the converter's secondary. During short circuit or overload conditions, the current limiters provide constant output current and an input power fold-back.

UNDERVOLTAGE LOCKOUT

Undervoltage lockout prevents the converters from operating below approximately 12 VDC input voltage which helps keep system current levels smooth, especially during initialization or re-start operations.

MQO SERIES 16 WATT

DC/DC CONVERTERS

ABSOLUTE MAXIMUM RATINGS

Input Voltage • 16 to 40 V

- Output Power
- 16.75 watts
- Lead Soldering Temperature (10 sec per lead)
 - 300°C

Storage Temperature Range (Case)
• -65°C to +150°C

INHIBIT

Inhibit TTL Open Collector

- Logic low (output disabled)
 Referenced to input common
- Logic high (output enabled) Open collector

RECOMMENDED OPERATING CONDITIONS

- Input Voltage Range
 16 to 40 VDC continuous
- Case Operating Temperature (Tc)

 55°C to +125°C full power

 55°C to +135°C absolute

- Derating Output Power/Current
 Linearly from 100% at 125°C to 0% at 135°C

TYPICAL CHARACTERISTICS

Undervoltage Lockout 12 V input typical

- Isolation
- 100 megohm minimum at 500 V Audio Rejection
- Up to 50 dB

Conversion Frequency

550 kHz typical

Electrical Characteristics: 25°C Tc, 28 VDC Vin, 100% load, unless otherwise specified.

		MQO28512Q			MQO28515Q			
PARAMETER	CONDITION	MIN	TYP	MAX	MIN	TYP	MAX	UNITS
OUTPUT VOLTAGE	+5	4.95	5.00	5.05	4.95	5.00	5.05	
	-5	4.95	5.00	5.05	4.95	5.00	5.05	VDC
	+ AUX.	11.90	12.00	12.10	14.90	15.00	15.10	- VDC
	– AUX.	11.90	12.00	12.10	14.90	15.00	15.10	
OUTPUT CURRENT	+5	390	_	2000	390	_	2000	
	-5	0	_	350	0	_	350	_ mA
	+ AUX.	0	_	208	0	_	167	- 11174
	– AUX.	0	_	208	0	_	167	
OUTPUT POWER	+5	1.95	_	10.00	1.95	_	10.00	
V _{IN} = 16 TO 40 VDC	-5	0	_	1.75	0	_	1.75	_ w
	+ AUX.	0	_	2.50	0	_	2.50	
	– AUX.	0	_	2.50	0	_	2.50	
OUTPUT RIPPLE	+5	_	50	55	_	50	55	
10 kHz to 2 MHz	-5	_	_	30	_	_	30	mV p-p
	+ AUX.	_	_	50	_	_	50	mv p-p
	– AUX.	_	_	50	_	_	50	
LINE REGULATION	V _{IN} = 16 TO 36 VDC +5	_	_	20	_	_	20	mV
	−5, ±AUX.	_	_	50	_	_	50	IIIV
LOAD REGULATION	MINIMUM LOAD TO FULL ±5	_	20	120	_	20	120	mV
	± AUX.	_	50	220	_	50	220	IIIV
INPUT VOLTAGE	MINIMUM LOAD TO FULL							
	Tc = -55° TO +125° C							
	CONTINUOUS	16	28	40	16	28	40	VDC
	TRANSIENT 50 ms							
	0.5 OHM SOURCE	_	_	400	_	_	400	V
	50 OHM SOURCE	_	_	600	_	_	600	\ \ \
INPUT CURRENT	MINIMUM LOAD	_	_	230	_	_	230	
	FULL LOAD	_	_	960	_	_	960	mA
	INHIBITED	_	_	10	_	_	10	
INPUT RIPPLE		_	50	_	_	50	_	mA p-p
EFFICIENCY	10 kHz TO 2 MHz	_	64	_	_	64	_	%
START-UP	DELAY	_	20	_	_	20		ms



DC/DC CONVERTERS

MQO SERIES 16 WATT

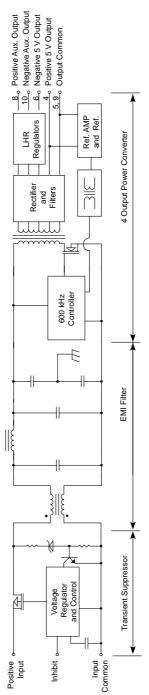
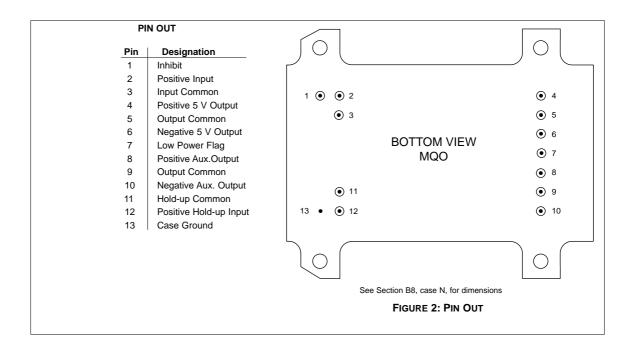
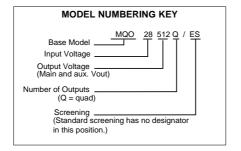


FIGURE 1: MQO BLOCK DIAGRAM

MQO SERIES 16 WATT

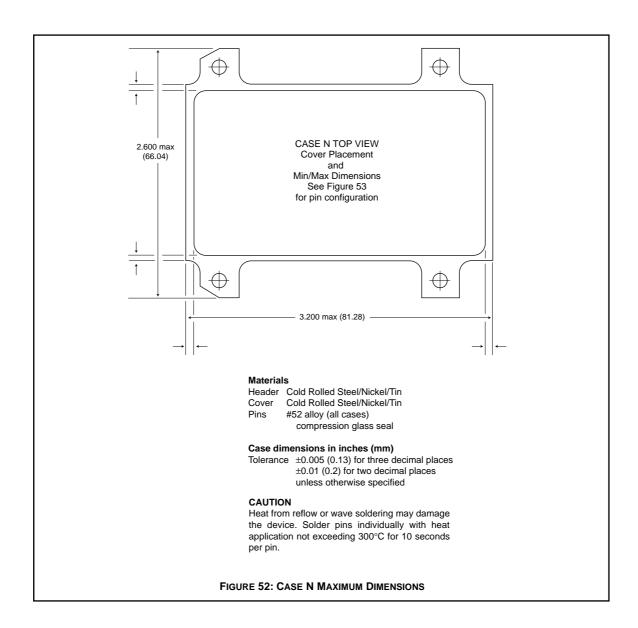
DC/DC CONVERTERS





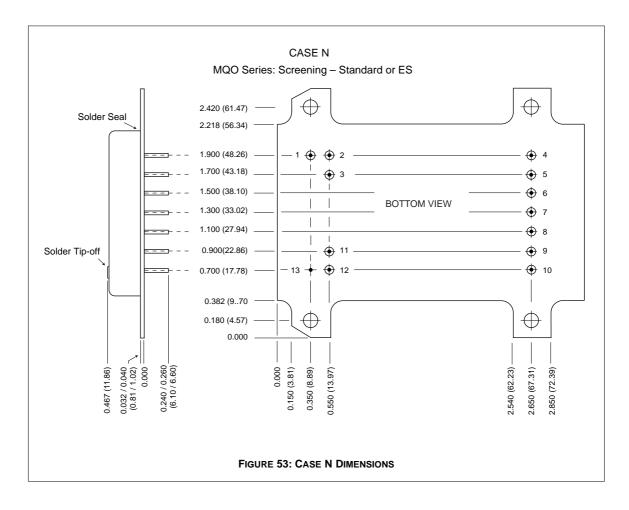


CASE N CASES









QA SCREENING 125°C PRODUCTS

125°C PRODUCTS

TEST (125°C Products)	STANDARD	/ES	/883 (Class H)*	
PRE-CAP INSPECTION				
Method 2017, 2032	yes	yes	yes	
TEMPERATURE CYCLE (10 times)				
Method 1010, Cond. C, -65°C to 150°C	no	no	yes	
Method 1010, Cond. B, -55°C to 125°C	no	yes	no	
CONSTANT ACCELERATION				
Method 2001, 3000 g	no	no	yes	
Method 2001, 500 g	no	yes	no	
BURN-IN				
Method 1015, 160 hours at 125°C	no	no	yes	
96 hours at 125°C case (typical)	no	yes	no	
FINAL ELECTRICAL TEST MIL-PRF-38534, Group A				
Subgroups 1 through 6: -55°C, +25°C, +125°C	no	no	yes	
Subgroups 1 and 4: +25°C case	yes	yes	no	
HERMETICITY TESTING				
Fine Leak, Method 1014, Cond. A	no	yes	yes	
Gross Leak, Method 1014, Cond. C	no	ves	yes	
Gross Leak, Dip (1 x 10 ⁻³)	yes	no	no	
FINAL VISUAL INSPECTION				
Method 2009	Vec	VOC	Vec	
MEHIOU ZOUS	yes	yes	yes	

Test methods are referenced to MIL-STD-883 as determined by MIL-PRF-38534.

Applies to the following products

MOR Series	MHD Series	MGH Series	FMGA EMI Filter
MFLHP Series	MHV Series	MCH Series	FMSA EMI Filter
MFL Series	MHF+ Series	FM-704A EMI Filter	HUM Modules**
MHP Series	MHF Series**	FMD**/FME EMI Filter	LCM Modules**
MTR Series	MGA Series	FMC EMI Filter	LIM Modules
MQO Series**	MSA Series	FMH EMI Filter	

^{**}MFLHP Series, MQO Series, MHF Series, FMD EMI Filters, Hum Modules, and LCM Modules do not offer '883" screening.



^{*883} products are built with element evaluated components and are 100% tested and guaranteed over the full military temperature range of -55°C to +125°C.